


Part #	I _{max} (Amps)	Q _{max} (Watts)	V _{max} (Volts)	DT _{max} (°C)	T _{max} (°C)
03911-5L31-03CQU7	3.0	8.6	4.70	67°C	125°C



Options:

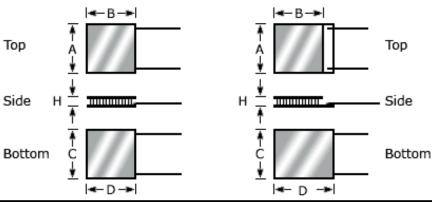
Wire type. See Wire type codes or call for custom wires.

Height Tolerance specification. See Tolerance codes or call for custom tolerances.

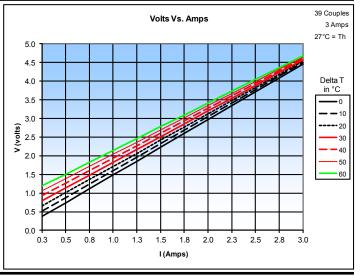
Other Options. See Options codes or call for custom options.

Lapped

Top Plate			Bottom Plate				Metallized Height		Lapped Height		
А		В		С		D		Н		Н	
mm	in	mm	in	mm	in	mm	in	mm	in	mm	in
7.4	.291	40.0	1.57	7.4	.291	40.0	1.57	NA	NA	4.5	.177







Copyright © 2014. All rights reserved. Custom Thermoelectric 11941 Industrial Park Road, STE 5, Bishopville, MD 21813 Tel. 443-926-9135 FAX: 443-926-9137 WEB: www.customthermoelectric.com E-mail: temodule@customthermoelectric.com

All technical information and data in this document is based on tests and measurements and is believed to be accurate and reliable. Product testing by the purchaser is recommended in order to confirm expected results for specific applications. Materials and specifications are subject to change without notice. REV. 01-07-2014