

Part #	I <sub>max</sub> (Amps)	Q <sub>max</sub> (Watts)	V <sub>max</sub> (Volts)	DT <sub>max</sub> (°C)	T <sub>max</sub> (°C)
07111-5L31-06CL	6.0	28.8	8.6	67°C	125°C



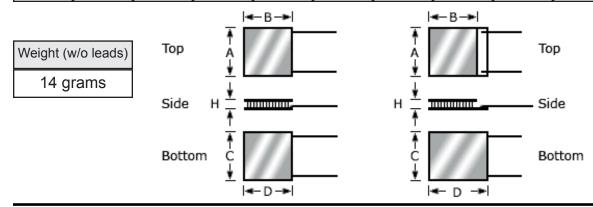
## **Options:**

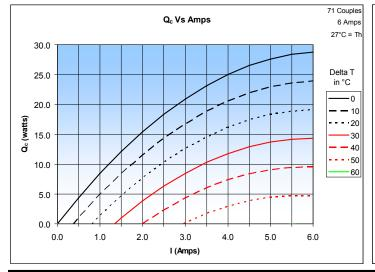
 $\mathbf{X}_2$ =Wire type. See Wire type codes or call for custom wires.

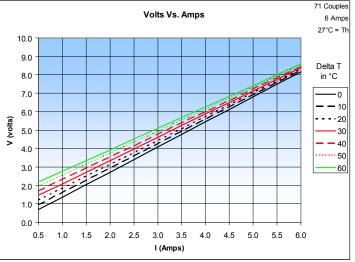
 $\mathbf{X}_4$ =Options. See Options codes or call for custom options.

Lapped

Bottom Plate			Top Plate				Metallized Height		Lapped Height		
A	A B		С		D		Н		Н		
mm	in	mm	in	mm	in	mm	in	mm	in	mm	in
30.00	1.18	30.00	1.18	30.00	1.18	30.00	1.18	na	na	3.9	.154







Copyright © 2006. All rights reserved. Custom Thermoelectric 11941 Industrial Park Road, STE 5, Bishopville, MD 21813 Tel. 443-926-9135 FAX: 443-926-9137 WEB: www.customthermoelectric.com E-mail: temodule@customthermoelectric.com