

Part #	I <sub>max</sub> (Amps)	Q <sub>max</sub> (Watts)	V <sub>max</sub> (Volts)	DT <sub>max</sub> (°C)	T <sub>max</sub> (°C)
12711-5L31-05CQ	5.0	47.1	15.2	68°C	125°C



## X<sub>n</sub> Codes:

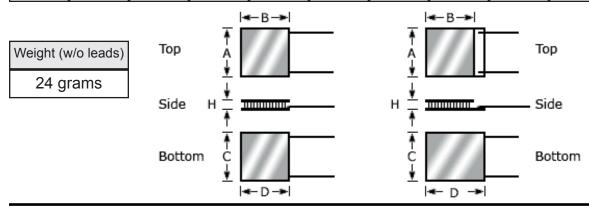
 $\mathbf{X}_2$ =Wire type. See Wire type codes or call for custom wires.

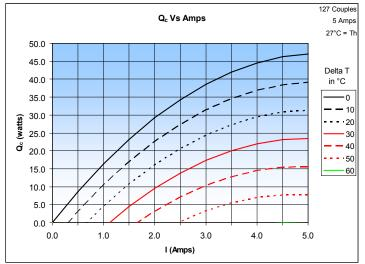
**X**<sub>3</sub>=Height Tolerance specification. See Tolerance codes or call for custom tolerances.

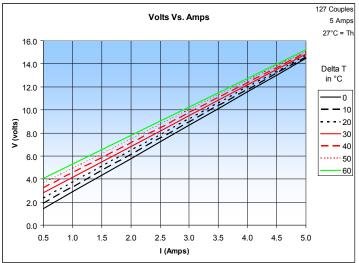
**X**<sub>4</sub>=Options. See Options codes or call for custom options.

Lapped

Bottom Plate			Top Plate				Metallized Height		Lapped Height		
А		В		С		D		Н		Н	
mm	in	mm	in	mm	in	mm	in	mm	in	mm	in
40.0	1.57	40.0	1.57	40.0	1.57	40.0	1.57	NA	NA	4.2	.165







Copyright © 2007. All rights reserved. Custom Thermoelectric 11941 Industrial Park Road, STE 5, Bishopville, MD 21813
Tel. 443-926-9135 FAX: 443-926-9137 WEB: www.customthermoelectric.com E-mail: temodule@customthermoelectric.com